

# GTXO-C86T

# **CMOS TCXO High Precision High**

# **Temperature**

- High Precision ±0.1ppm
- High Temperature Operation +105°C
- Tristate Function
- CMOS output
- Miniature SM package



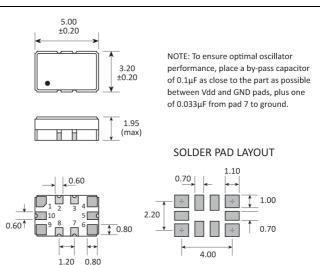
CONFIGURABLE OPTIONS	
Parameter	Option Code
Frequency	
Frequency stability	
Any	
±0.05ppm	А
±0.1ppm	В
±0.2ppm	Р
±0.28ppm	D
±0.5ppm	E
±1.0ppm	F
Temperature range	
Any	
-20 to +70°C	N
-40 to +85°C	I
-40 to +95°C	E
-40 to +105°C	D
Supply voltage (V <sub>DD</sub> )	
Any	
+3.3V ±5%	L
+2.5V ±5%	J



# **SPECIFICATIONS**

10.0 ~ 52.0MHz
5.0 x 3.2 x 1.95
-55 to +125°C
±0.1ppm, V <sub>DD</sub> ±5%
±1.0ppm max first year
7.5mA max
15pF CMOS
45:55 @ 50%V <sub>DD</sub>
'0' level = 10%V <sub>DD</sub> max
'1' level = 90%V <sub>DD</sub> min
5ms max
6.5ns max
-122dBc/Hz @ 100Hz
-142dBc/Hz @ 1kHz
-154dBc/Hz @ 10kHz
-157dBc/Hz @ 100kHz
-159dBc/Hz @ 1MHz

# **PACKAGE DRAWING**



TOP VIEW

PAD	CONNECTION
1	Not connected
2	Do not connect
3	Do not connect
4	Ground
5	Enable / disable
6	Output
7	VC filter
8	Not connected
9	Supply (Vdd)
10	Ground

Dimensions in mm



#### **ORDERING INFORMATION**

To request a quotation for the GTXO-C86T please use the configurable options form to choose the options you require and then submit your configured product to our team. Our expert advisers are always happy to help with your requirements and can be contacted on +44 1460 256 100 or at <a href="mailto:sales@golledge.com">sales@golledge.com</a>.

Once we've received your request our expert team will then produce a quotation tailored to meet your needs using the option codes you've selected.

Following product selection you will be issued with a seven character Golledge part number. Your Golledge part number is the internationally accepted Golledge manufacturing part number (MPN) that should be used for all project documentation, including bills of materials (BoMs) and purchase orders.

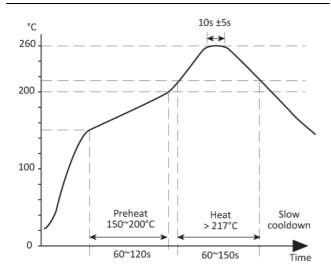
If you have any queries regarding any of our documentation our dedicated sales team will be happy to help.

#### **MARKING**

FREQUENCY
DC

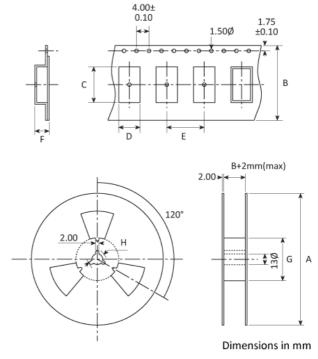
Pin 1
Marking type: Laser
DC = Date code

### **SOLDERING PROFILE**



Lead free solderability limits: 260°C ±5°C x 10s ±5s x 2.

### **TAPE & REEL SPECIFICATION**



A:180 / B:13.0 / C:5.3 / D:3.5 / E:8.0 / F:1.9 / G:61



#### **HANDLING & STORAGE**



Human Body Model (HBM) 1A (250V to <500V)



Moisture Sensitivity Level (MSL): 1 (or not applicable)

## **COMPLIANCE**



**P6** Lead-free (< 0.1% by weight)



RoHS compliant with no exemptions. See our

declaration



REACH compliant. See our statement



Au Ta Sn W Free of conflict minerals. See our declaration



Free of Halogens. <u>See our declaration</u>



Free of Ozone-depleting substances. <u>See our</u>

declaration